Date: 17th September, 2022



Ref: bpp/slt/admin/notice/211/2022

Notice for University Registration for 2022 (Only for CET Allotted Candidates)

All CET Allotted Students of 1st year BBA, BBA(BA) & BCA are advised to bring following original documents to the Institute along with good quality photocopy for certification by the college/department on photocopy with official seal/stamp as per schedules as mentioned:

- 1. Student Photo (Soft Copy Passport Size)
- 2. Student Signature (Soft Copy)

Documents to be certified by the College authority for upload:

- 3. Student DOB
- 4. Student Allotment/ Rank Card
- 5. Anti-ragging (See the notice)
- 6. Domicile Document (For students who belong from West Bengal)
- 7. Caste Certificate (when applicable)
- 8. Last Qualifying Exam Mark sheet (10 + 2)

Schedule:

Date	Timings	Stream
21/09/2022	11:00 AM – 04:00 PM	BCA (CET I)
22/09/2022		BCA (CET II)
23/09/2022		BBA (CET I & II)
24/09/2022		BBA(BA) (CET I & II)

Requisite Registration and University Development Fees (500/- + 1650/- = 2150/-) are to be payable by cash at the Campus as per above schedule.

Note: Students must carry android mobile along with Adobe Scan application.

Copy to:

- 1) Principal
- 2) 1st Year Coordinators
- 3) Web Site
- 4) Students through Mail

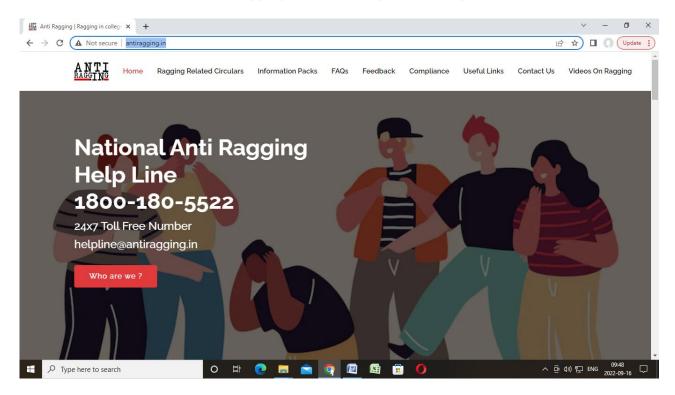
Partha Sen Administration (Add.Charge)



Steps are to be followed to fill up Online Student Anti-Ragging Affidavit in UGC Portal

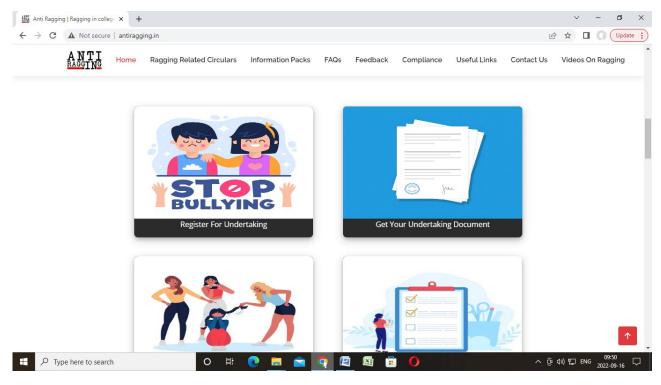
Step 1:

Type the URL: http://antiragging.in/, following Home Page will be opened.



Step 2:

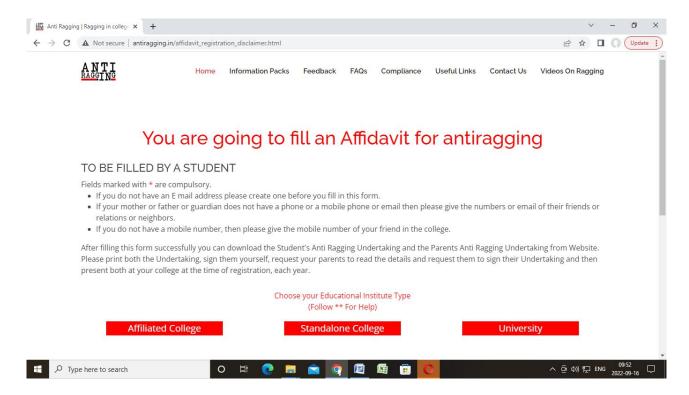
Then scrolled down the page and click on "Register for Undertaking"





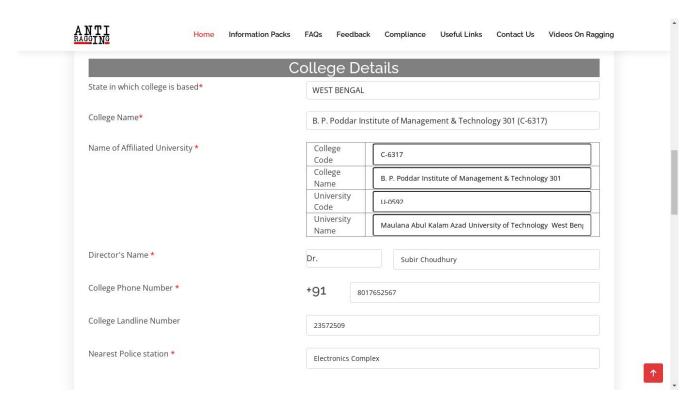
Step 3:

Following screen will appear with three Buttons. Click on "Affiliated College" Button.



Step 4:

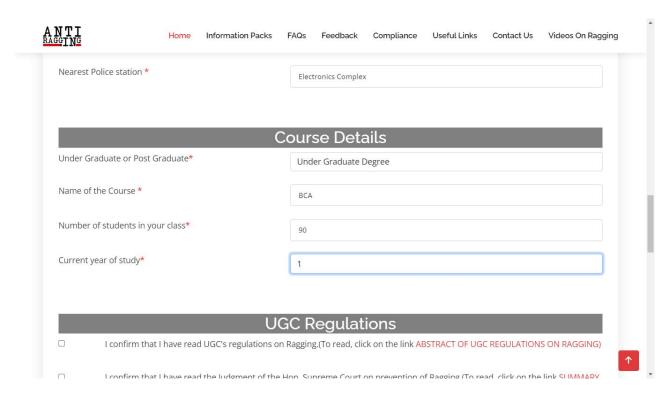
An Online Form will open; fill you details carefully and correctly accordingly and the college details are to be entered as given below:





Step 5:

Enter Course Details. Enter the No. of Students in your class will be for BCA: 90, BBA: 60 and BBA(Business Analytics): 60



Step 6:

You will be received a Mail (it may takes some time) where you find two PDF Attachments of Affidavit on behalf of Student and Guardian

Step 7:

Take a hardcopy print of both PDF Attachments and Full Signature(Student and Guardian) on respective Affidavit.

Antiragging Phone Number: 1800-180-5522

All students are advised to submit both Affidavit duly signed along with the other documents which are to be uploaded during registration.